



Volume 27, Issue 8, Page 369-376, 2024; Article no.JABB.119787 ISSN: 2394-1081

# Impact of Silicon Application on Corms and Cormels Growth in Gladiolus (*Gladiolus grandiflorus* Hort.) cv. 'White Prosperity'

# Jasmeen Kaur<sup>a</sup>, Tanya Thakur<sup>a\*</sup> and Gazala Nazir<sup>b</sup>

<sup>a</sup> Department of Floriculture and Landscaping, Punjab Agricultural University, Ludhiana, Punjab, India. <sup>b</sup> Department of Soil Science, Punjab Agricultural University, Ludhiana, Punjab, India.

#### Authors' contributions

This work was carried out in collaboration among all authors. Authors TT, JK and GN performed the conceptualization, research design, funding acquisition, original investigation, draft preparation, review and editing of the manuscript. Authors JK and GN did the experiment performance and data collection. All authors read and approved the final manuscript.

#### Article Information

DOI: https://doi.org/10.9734/jabb/2024/v27i81149

#### **Open Peer Review History:**

This journal follows the Advanced Open Peer Review policy. Identity of the Reviewers, Editor(s) and additional Reviewers, peer review comments, different versions of the manuscript, comments of the editors, etc are available here: https://www.sdiarticle5.com/review-history/119787

> Received: 16/05/2024 Accepted: 18/07/2024 Published: 22/07/2024

Short communication

### ABSTRACT

The objective of present study was to assess the impact of different doses and method of silicon application on growth of underground corms and cormels in gladiolus (*Gladiolus grandiflorus* Hort.) cv. White Prosperity. The experiment was conductedat Punjab Agricultural University, Ludhiana, Punjab, India during 2021-22. The experiment was designed in split plot randomized block design with three replications. It encompassed five basal doses of silicon (0, 25, 50, 75 and 100 kgha<sup>-1</sup> as SiO<sub>2</sub>) along with four foliar sprays at 3<sup>rd</sup> and 6<sup>th</sup> leaf stage (water spray, 1%, 2% and 3% as SiO<sub>2</sub>). The results showed that corm and cormel production was enhanced with linear increase

<sup>\*</sup>Corresponding author: E-mail: tanyathakurflori@gmail.com;

**Cite as:** Kaur, Jasmeen, Tanya Thakur, and Gazala Nazir. 2024. "Impact of Silicon Application on Corms and Cormels Growth in Gladiolus (Gladiolus Grandiflorus Hort.) Cv. 'White Prosperity''. Journal of Advances in Biology & Biotechnology 27 (8):369-76. https://doi.org/10.9734/jabb/2024/v27i81149.

in silicon dose as basal as well as foliar application with maximum at 100 kgha<sup>-1</sup>(1.40 and 28.74) and 3% (1.42 and 29.42). However, combined application recorded significantly maximum number of corms and cormels per plant (1.80 and 37.12) with 75 kgha<sup>-1</sup>+ 3% and 100 kgha<sup>-1</sup>+ 3%. Combined application of silicon @75 kgha<sup>-1</sup>as basal and 2% as foliar produced maximum corm weight (38.46 g), whereas cormels weight per plant (28.47 g) was observed maximum with 100 kgha<sup>-1</sup>basal application along with 3% foliar spray. Basal application of silicon dioxide gave more values for corm traits as compared to foliar application. Hence, it was concluded that silicon application at 100 kgha<sup>-1</sup>as basal along with 3% foliar spray at 3<sup>rd</sup> and 6<sup>th</sup> leaf stage could be recommended to improve underground corm and cormel production in gladiolus.

Keywords: Gladiolus; silicon; soil analysis; plant nutrition; foliar spray.

# 1. INTRODUCTION

Gladiolus (*Gladiolus grandiflorus* Hort.) is a bulbous flowering ornamental crop known for its magnificent inflorescence. It is known as the "Queen of Bulbous flowers," and belongs to Iridaceae family, indigenous to the Cape region of South Africa. It is used for landscaping, gardening and highly valued for commercial cutflower and corms production [1].

The underground corms are used for propagation in gladiolus with optimum size between 3.5 cm to 4.5 cm. The corm size is the most crucial variable in the development of high-quality flowers. There is competition for assimilates for the development of the corm and cormels as cormels grow in clusters on stolons between mother and daughter corms. The corm size is the only variable associated with flowering, the larger the corm, the higher the quality of the flowers. Smaller cormels must mature physiologically and achieve a specific corm size before they can be used commercially for high-quality spikes.

Although, silicon is a non-essential nutrient for most plants, but it is known to affect plants growth, production, quality and metabolism and enhance plants resistance. It also strengthens the epidermal wall of plant stem to reduce the cell breakdown and maintains the cell shape [2], increases heavy metal tolerance as well as disease and drought resistance [3]. The application of silicon dioxide is also known to improve growth, flower quality and vase life of flowers. Silicon compound is applied by adding them to the root zone or by foliar application [4].

The farmers have inadequate knowledge about micronutrient elements and their significant impact in increasing output and productions, thus leading to micronutrient-deficient soils which further hinder the plants ability to produce optimal corm and cormel size for commercial flower production in gladiolus. The recorded documenting about role of silicon application has been reported in some ornamentals like rose, anthurium, pansy and French marigold [5]. However, there is a lack of information regarding optimum dose and method of silicon dioxide application in gladiolus and its effect on corm production. Keeping this in view, the present study was undertaken to investigate the ameliorative impact of silicon application on growth of underground corm and cormels in gladiolus.

### 2. MATERIALS AND METHODS

A field experiment was carried out to determine the impact of silicon on underground corm and cormel production and soil propertiesin gladiolus cv. White Prosperity during 2022-23 at Research farm. Department of Floriculture and Landscaping. Puniab Agricultural University. Ludhiana. The corms of uniform size 3-4 cm diameter were selected and treated with 0.2% Bavistine solution for 30 minutes before planting. The experiment was laid out in split plot randomized block design with twenty treatment combinations of five doses of silicon dioxide as basal doses along with four foliar sprays of silicon dioxide. The powdered active silicon was broadcasted at five different rates i.e. 0, 25, 50, 75, 100 kgha<sup>-1</sup>as basal application on the prepared beds before planting of corms. After corm sprouting, at 3<sup>rd</sup> and 6<sup>th</sup> leaf stage, foliar spray of powdered silicon dissolved in water at four doses i.e. control, 1%, 2% and 3% was done with a pressurized portable sprayer of 1 L covering the entire plant. The control of foliar application was sprayed with deionized water at Then corms were planted at the same time. spacing of 30×20 cm under open field conditions last week of October. 2022. in The recommended dose of NPK fertilizers 0 200:100:100 kgha-1 were applied in the form of Urea (half as basal dose and half as top dressing at 3<sup>rd</sup> and 6<sup>th</sup> leaf stage) whereas, Single

Sr. No.	Soil Property	Mean	Method used	
1	Soil pH	8.07	[6]	
2	Electrical conductivity	0.024 (dS/m)	[7]	
3	Available N	123.35 (kgha <sup>-1</sup> )	[8]	
4	Available P	66.84 (kgha <sup>-1</sup> )	[9]	
5	Available K	171.81 (kgha <sup>-1</sup> )	[7]	
6	Micronutrients: Zn	7.25 (mgkg <sup>-1</sup> )	[10]	
	Mn	11.03 (mgkg <sup>-1</sup> )	[10]	
	Fe	12.16 (mgkg <sup>-1</sup> )	[10]	
	Cu	2.12 (mgkg <sup>-1</sup> )	[10]	

Table 1. Analysis of soil properties at start of experiment

Superphosphate and Muriate of Potash entire dose was applied as basal before planting. The other cultural practices were followed as per the recommendations. The corms were lifted from the ground 4-6 weeks after spike harvesting when leaves turn yellow. These corms were cleaned and dried in shade for 4-5 days and packed in gunny bags for cold storage at 4°C. The data pertaining to corm and cormel traits along with physiological parameters and soil collected, analysis were compiled and statistically analyzed. The multivariate analysis was done for all the observations recorded by using OP-STAT computer software. The split plot two way analysis of variance was used to test the effect of silicon as basal, foliar and their interaction on corm development in gladiolus. The mean difference between a pair of treatments was evaluated by CD at 5% level of significance.

# 3. RESULTS AND DISCUSSION

### 3.1 Corm and Cormel Traits

The data regarding impact of silicon as basal application, foliar spray and their interactions suggest significant difference (p<0.05) on number of corms and cormels per plant, corm size, corm and cormel weight (Figs. 1, 2, 3, 4 and Table 2).

The corm and cormel production was enhanced with linear increase in silicon dose as basal as well as foliar application with maximum at 100kgha<sup>-1</sup>(1.40 and 28.74) and 3% (1.42 and 29.42). Among the interactions, the maximum number of corms per plant (1.80) was recorded in 75kgha<sup>-1</sup> + 3%, however, the maximum number of cormels per plant (37.12) was recorded in 100kgha<sup>-1</sup> + 3%. Basal application of silicon @ 75kgha<sup>-1</sup> produced largest size corms (4.31cm) at par with 100kgha<sup>-1</sup>(4.21 cm), however, largest corms (3.93cm) with foliar spray

was reported with 3% statistically at par with 2% (3.90 cm). As per combined effect of basal and foliar application, largest corms (4.87cm) were produced with 75 kgha-1 basal application along with 3% foliar spray. The heaviest corms per plant were produced with basal application of silicon @ 75 kgha-1(33.90 g), however heaviest cormels per plant were reported with 100 kgha 1(22.65 g). Significantly heaviest corms and cormels per plant were observed with foliar spray @3% (32.34 and 17.58 g). Combined application of silicon @75 kgha-1 as basal and 2% as foliar produced maximum corm weight (38.46 g), whereas cormels weight per plant (28.47 g) was observed maximum with 100 kgha<sup>-1</sup> basal application along with 3% foliar spray.

The present study concluded that corms and cormels production per plant was enhanced proportionally with increase in application of silicon dose which might be due to the synthesis of additional assimilates (carbohydrates) stored in corms and cormels which result in the production of new corms and cormels per plant. The enhanced corm size and weight with increase in dose of silicon application is due to role of silicon in improving the production of additional assimilates stored in the young corms and making them larger and heavier. Additionally, silicon's role in water retention and cell wall metabolism enhances the turgor and cell wall's capacity to expand, thus increase size of corms. The results are in conformity with study in gladiolus [11]and Narcissus tazetta [12].

#### 3.2 Physiological Effect: Moisture Content (%) and Partitioning Coefficient

Combined application of silicon as basal and foliar significantly (p>0.05) influenced moisture content (%) with highest (89.50 %) with 100 k kgha<sup>-1</sup> basal and 3% foliar spray, however

individual effect was non-significant (Fig. 5). Basal application of silicon had non-significant effect on partitioning coefficient; however, foliar and combined application effect was significant (Fig. 6). Foliar spray @ 3% gave maximum value for partitioning coefficient (0.26), however, the highest partitioning coefficient (0.33) under combined application was observed with 100 k gha<sup>-1</sup>basal along with 2% foliar spray.

This might be due to the role of silicon in regulating polyamines and ACC to increase root growth and thus improving root water uptake [13] and enhance capability of water retention. It was observed that increased dose of silicon application increases the partitioning coefficient which might be due to the fact that silicon promotes photosynthesis, strengthens plant tissue and ultimately increase partitioning coefficient. The findingsin zinnia [14] and carnation [15] provided support for these conclusions.

# 3.3 Analysis for Available Nutrients in Soil

The soil analysis for macro-nutrients (nitrogen and phosphorus) and micro-nutrients (Zn, Mn, Fe &Cu) showed non-significant difference (p>0.05) withbasal application of silicon except for potassium (Table 3). The highest available potassium content (204.96 kgha<sup>-1</sup>) was recorded with basal application of silicon @ 25 kgha<sup>-1</sup> which was significantly different from other treatments.

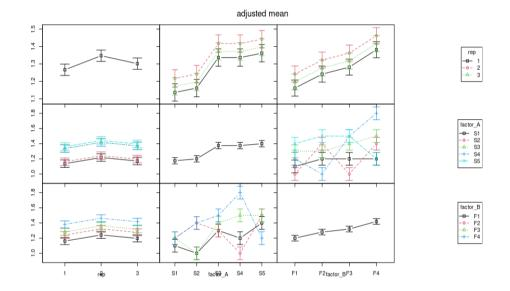


Fig. 1. Effect of silicon application on number of corms per plant in gladiolus Table 2. Effect of silicon application on corm size per plant (cm) in gladiolus

Foliar Spray (SiO <sub>2</sub> %)	0	1%	2%	3%	Mean (Basal)
Basal application (Si @ kg/ha)	~				
0	3.16	3.65	3.21	3.25	3.31 <sup>d</sup>
25	3.65	3.80	3.14	3.55	3.53°
50	3.80	3.56	3.89	3.56	3.70 <sup>b</sup>
75	3.97	3.89	4.54	4.87	4.31ª
100kg/ha	3.60	4.06	4.75	4.44	4.21 <sup>a</sup>
Mean (Foliar)	3.63°	3.79 <sup>b</sup>	3.90 <sup>a</sup>	3.93 <sup>a</sup>	
CD (0.05)		Soil (S)		0.13	
· · ·		Foliar (F)		0.12	
		Factor (F) at sa	ame level of S	0.29	
		Factor (S) at sa		0.28	

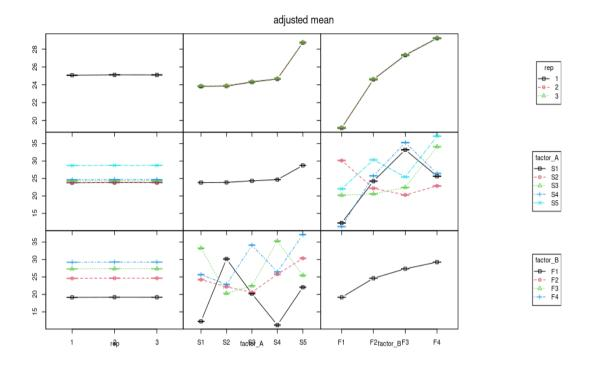


 Fig. 2. Effect of silicon application on number of cormels per plant in gladiolus

 S1: 0, S2: 25, S3: 50, S4: 75, S5: 100 kgha<sup>-1</sup>SiO<sub>2</sub>
 F1: 0, F2: 1, F3: 2, F4: 3% SiO<sub>2</sub>

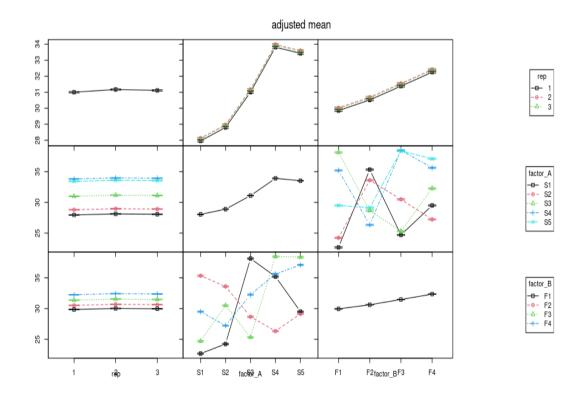


Fig. 3. Effect of silicon application on corm weight per plant (g) in gladiolus

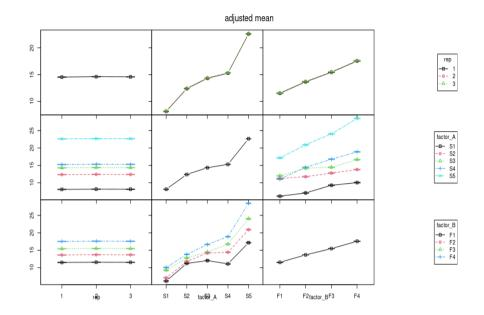


Fig. 4. Effect of silicon application on cormels weight per plant (g) in gladiolus

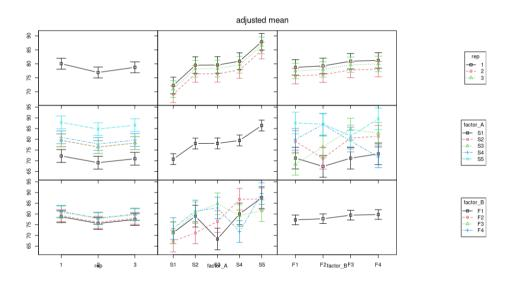
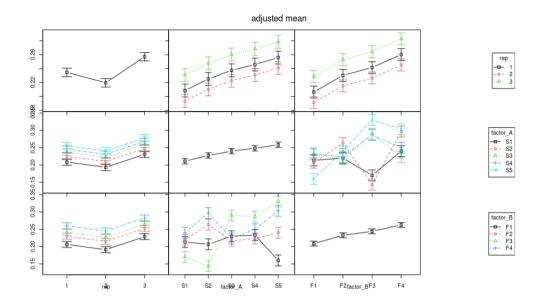


Fig. 5. Effect of silicon application on moisture content (%) in gladiolus

Table 3. Analysis o	f available in soil	(at end of	f experiment)
---------------------	---------------------	------------	---------------

Basal application (Si @ kgha <sup>-1</sup> )	Available N (kg ha <sup>-1</sup> )	AvailableP (kg ha <sup>-1</sup> )	Available K (kg ha⁻¹)	Available Zn (mgkg <sup>-1</sup> )	Available Mn (mgkg <sup>-1</sup> )	Available Fe (mgkg <sup>-1</sup> )	Available Cu (mgkg <sup>-1</sup> )
0	112.90	57.98	170.33 <sup>b</sup>	7.67	11.81	13.80	2.50
25	121.78	59.20	204.96 <sup>a</sup>	6.78	11.14	14.27	2.30
50	123.98	63.17	181.44 <sup>b</sup>	6.86	11.77	14.12	2.32
75	126.48	67.46	175.84 <sup>b</sup>	7.07	12.06	14.63	2.48
100	128.58	70.29	180.32 <sup>b</sup>	7.09	12.04	15.22	2.22
CD (0.05)	NS	NS	19.91	NS	NS	NS	NS





## 4. CONCLUSION

In the present study, basal application of silicon @100 kgha<sup>-1</sup>along with foliar spray @3% at 3<sup>rd</sup> and 6<sup>th</sup>leaf stage resulted in ameliorative growth of corms in gladiolus *w.r.t.* more number of corm and cormels, corm and cormels weight per plant, moisture content and available potassium in soil. It was observed that basal application of silicon dioxide gave more values for corm traits as compared to foliar application. However, it was concluded that combined application of silicon as basal silicon dioxide @100kgha<sup>-1</sup>along with the foliar spray @ 3% at 3<sup>rd</sup> and 6<sup>th</sup> leaf stage could be recommended to improve corm and cormel production in gladiolus.

#### DISCLAIMER (ARTIFICIAL INTELLIGENCE)

Author(s) hereby declare that NO generative Al technologies such as Large Language Models (ChatGPT, COPILOT, etc) and text-to-image generators have been used during writing or editing of manuscripts.

### **COMPETING INTERESTS**

Authors have declared that no competing interests exist.

#### REFERENCES

1. Kumari RV, Kumar DP, Arunkumar B, Mahadevamma M. Effect of integrated nutrient management on floral and cormel parameters in gladiolus (*Gladiolus hybridus* Hort.). International Journal of Agriculture Science. 2014;10:15-22.

- Yavaşİ, Ünay A. The role of silicon under biotic and abiotic stress conditions. Türkiye Tarımsa lAraştırmalar Dergisi. 2017;4:204-09.
- Reynolds OL, Keeping MG, Meyer JH. Silicon augmented resistance of plants to herbivorous insects: A review. Applied Biology. 2009;155:171-86.
- 4. Pozo J, Urrestarazu M, Morales I, Sanchez J, Santos M, Dianez F. Effects of silicon in the nutrient solution for three horticultural plant families on the vegetative growth, cuticle and protection against *Botrytis cinerea*. Horticulture Science. 2015;50: 1447-52.
- 5. Dias GMG, Soares JDR, Ribeiro SF, Martins AD, Pasqual M, Alves E. Morphological and physiological characteristics *In vitro* anthurium plantlets exposed to silicon. Crop Breeding and Applied Biotechnology. 2017;17:18-24.
- Jackson MH. Soil Chemical Analysis. Prentice- Hall, Inc N J Private Ltd, New Delhi. 1973;498.
- Jackson WA. Physiological effects of soil acidity. Soil acidity and liming. 1967;12:43-124.
- Subbaiah BV, Asija GL. A rapid procedure for the estimation of available nitrogen in soil. Current Science. 1956;25:258-60.

- 9. Olsen SR. Estimation of available phosphorus in soils by extraction with sodium bicarbonate. US Department of Agriculture. 1954;939.
- 10. Lindsay WL, Norvell WA. Development of DTPA soil test for zinc, iron, manganese and copper. Proceeding of Soil Science Society America. 1978;42: 421-28.
- 11. Khenizy SAM, IbrahimHE. Effect of silicon and/ or NPK treatments on growth, flowering and corm production in gladiolus. Egypt Journal of Horticulture. 2015;42:839-51.
- 12. Ramy GEK, Atef MK. Effects of silicon levels and application methods on growth and quality characteristics of *Narcissus*

*tazetta* L. Alexandria Journal of Agricultural Sciences. 2019;64:231-43.

- Ming DF, Pei ZF, Naeem MS, Gong HJ, Zhou WJ. Silicon alleviates PEG-induced water-deficit stress in upland rice seedlings by enhancing osmotic adjustment. Journal of Agronomy and Crop Science. 2012;1 98:14-26.
- 14. EI-Serafy RS. Silica nanoparticles enhances physico-biochemical characters and postharvest quality of *Rosa hybrida* cut flowers. Journal of Horticultural Research. 2019;27:47-54.
- 15. Jamali B, Rahemi M. Carnation flowers senescence as influenced by nickel, cobalt and silicon. Journal of Biology and Environment Science. 2011;5:147-52.

**Disclaimer/Publisher's Note:** The statements, opinions and data contained in all publications are solely those of the individual author(s) and contributor(s) and not of the publisher and/or the editor(s). This publisher and/or the editor(s) disclaim responsibility for any injury to people or property resulting from any ideas, methods, instructions or products referred to in the content.

© Copyright (2024): Author(s). The licensee is the journal publisher. This is an Open Access article distributed under the terms of the Creative Commons Attribution License (http://creativecommons.org/licenses/by/4.0), which permits unrestricted use, distribution, and reproduction in any medium, provided the original work is properly cited.

Peer-review history: The peer review history for this paper can be accessed here: https://www.sdiarticle5.com/review-history/119787