International Journal of Biochemistry Research & Review



Volume 33, Issue 3, Page 42-48, 2024; Article no.IJBCRR.114228 ISSN: 2231-086X, NLM ID: 101654445

Physicochemical and Nutritive Properties Evaluation of Five Infant Flours Produced in Korhogo in Northern Ivory Coast after Conservation

Soumahoro Souleymane ^{a,b}, Zoro Armel Fabrice ^{b,c*}, Kouamé Maïmouna Liliane ^{a,b}, Acho Florentin Constant ^c, Soro Yadé Réné ^{a,b} and Touré Abdoulaye ^{c,d}

^a Laboratory of Biochemistry, Microbiology and Valorization of Agricultural Resources, Institute of Agropastoral Management University Peleforo Gon Coulibaly, PO Box 1328, Korhogo, Ivory Coast. ^b Laboratory of Biotechnology, Training and Reseach Unit of Biosciences Faculty, Felix Houphouët-Boigny University, Po.Box. 582 Abidjan 22, Ivory Coast.

^c Laboratory of Biotechnology and Valorization of Agroresources and Natural Substances, Training and Research Unit of Biological Sciences, Peleforo GON COULIBALY University, Po.Box- 1328, Korhogo, Ivory Coast.

^d Laboratory of Biochemical Pharmacodymy, Training and Research Unit of Sciences of Structure, Matter and Technology, Félix HOUPHOUËT-BOIGNY University, Po.Box- 58, Abidjan 22, Ivory Coast.

Authors' contributions

This work was carried out in collaboration among all authors. All authors read and approved the final manuscript.

Article Information

DOI: 10.9734/IJBCRR/2024/v33i3863

Open Peer Review History:

This journal follows the Advanced Open Peer Review policy. Identity of the Reviewers, Editor(s) and additional Reviewers, peer review comments, different versions of the manuscript, comments of the editors, etc are available here: https://www.sdiarticle5.com/review-history/114228

> Received: 07/01/2024 Accepted: 11/03/2024 Published: 14/03/2024

Original Research Article

*Corresponding author: E-mail: armelfabricezoro@yahoo.fr;

ABSTRACT

Objective of this study is to evaluate the physicochemical and nutritional properties of 5 infant flours produced by the ONG Tasnim located in Korhogo in the north of lvory Coast. 3 samples of each formulation were collected and mixed to constitute the single sample of each formulation. The flours reconstitued were stored for 2 months. Each month samples are taken for the various analyzes according to the AOAC. The results obtained showed that humidity (3.21 - 5.92% to 3.48 - 7.78%), proteins (11.42 - 25.37% to 21.43 - 33.29%) and acidity (0.73 - 1.10% to 0.83 - 2.20%) increase during storage unlike carbohydrates (51.53 - 66.37% to 47.25 - 58.49%), lipids (10.80 - 20.50% to 4.70 - 13.70%) and energy value (422.76 - 481.02 Kcal/100g to 382.98 - 431.22 Kcal / 100g) which are decreasing. These results suggest that the formulations should be stored for a period not exceeding 1 month in order to effectively contribute to the fight against malnutrition in low-income households.

Keywords: Formulation; infant flour; conservation; nutritive; physicochemical.

1. INTRODUCTION

Infant flours are generally food supplements that are given after cooking or in the form of porridge to young children from the age of six months in addition to breast milk. They must be specially designed to cover nutritional needs, taking into account breast milk intake and the daily frequency of meals [1]. The complementary feeding period represents a delicate transition period due to the immaturity of the child's digestive system [2]. In Ivory Coast, the consumption of infant flour is very high [3]. Those existing on the market are generally imported and high-cost products inaccessible to lowincome households [4].

As a result, infant flour products made from local cereals are present on the markets in instant or cooked form Mouquet-Rivier [5]. The quality of these local infant flours used during the period of food diversification is therefore of great importance. Unfortunately, the processing and storage processes of these local flours are not completely controlled, often causing conservation difficulties.

Capozzi et al. [6] noted that during the manufacturing stages objective limits to the quality, safety and standardization of finished products existed artisanal because manv operations are manual. materials are approximately sanitized, frequently used dirty water and inconvenient storage conditions. According to Rauful et al.[7], lizards, pets and insects (flies, crickets) can carry many pathogens in food. Thus, recent studies in Africa have shown the presence of salmonella and enteropathogens in certain infant foods [8].

Fortunately. these microbiological contaminations can be corrected with effective thermal treatments (cooking, roasting) or sufficient reduction of the water content [9]. The objective of this study is to evaluate the physicochemical and nutritional properties of five infant flours produced by the ONG Tasnim located in Korhogo during its conservation.

2. MATERIALS AND METHODS

2.1 Materials

2.1.1 Biological material

The biological material consists of 5 different infant flours produced by the ONG Tasnim at a rate of 3 samples of 100g per formulation. These flours have been formulated with millet (*Pennisetum glaucum*), sorghum (*Sorghum bicolor*), maize (*Zea mays*), soy (*Glycine max*), beans (*Phaseolus vulgaris*) and peanuts (*Arachis hypogaea*).

2.1.2 Chemicals

Reagents [(phenolphthalein, sodium hydroxide, hexane, sulfuric acid, methyl red and bromocresol green] were purchased from Sigma-Aldrich (Germany). All chemicals used in this study were of analytical grade.

2.2 Methods

2.2.1 Flour treatments

After production, the formulations were packaged in plastic pots. A sample of each formulation was

Souleymane et al.; Int. J. Biochem. Res. Rev., vol. 33, no. 3, pp. 42-48, 2024; Article no.IJBCRR.114228



F1 (sorghum + bean) F2 (maize + peanut) F3 (sorghum + soy)

F4 (maize + bean)

F5 (millet + soy)

Fig. 1. Infant flour for different formulations

used immediately for the different analyses. The other samples were stored at room temperature (28 - 30°C) in a warehouse for 2 months. Each month samples are taken for the various analyses.

2.2.2 Physicochemical analysis

Moisture, ash, pH and acidity were determined using [10]. The moisture content was determined by the difference of weight before and after drying flour (10 g) in an oven (Memmert, Germany) at 105°C until constant weight. Ash fraction was determined by the incineration of flour (5 g) in a muffle furnace (Pyrolabo, France) at 550°C for 12 h. pH was determined as follow: 10 g of crushed pulp was homogenized with 100 mL of distilled water and then filtered through Whatman No. 4 filter paper. The pH value was recorded after the electrode of pH-meter was immersed into the filtered solution. For acidity 10 mL of filtrate or nectar have been titrated by NaOH 0.1N in the presence of phenophthalein.

 Table 1. Proportions of ingredients for different formulations

Ingredients	F1	F2	F3	F4	F5
Millet (Kg)					40
Maize (Kg)		50		50	
Sorghum (Kg)	25		25		
Soy (Kg)			50		50
Bean (Kg)	25			25	
Peanut (Kg)		40			

2.2.3 Nutritive analysis

Proteins were determined through the Kjeldhal method [11]. It consisted of mineralizing 1 g of flour then distilling the mineralization and finally titrating the distillate with 0.1 N sulfuric acid. Lipid content was determined by Soxhlet extraction using hexane as solvent. Carbohydrates content and calorific value were calculated and expressed on dry matter basis using the following formulas [12]:

Carbohydrates = 100 - (% moisture + % proteins + % lipids + % ash).

Calorific value = (% proteins x 4) + (% carbohydrates x 4) + (% lipids x 9).

2.3 Statistical Analysis

The data were analyzed using descriptive statistics. Thus, the means and standard deviations were calculated using Excel 2016. Furthermore, the STATISTICA software version 7 was used to study the relationships between the variables through the analysis of variance (ANOVA) by the turkey test (HSD).

3. RESULTS AND DISCUSSION

3.1 Physicochemical Properties

presents Table (2) the physicochemical parameters of the different formulations depending on the storage time. The humidity of the different formulations varies from 3.21 to 5.92% before storage. Formulation F2 has the lowest content while formulation F4 has the highest content. During storage, a slight increase is recorded in all formulations. After 2 months of storage, the moisture content of the formulations ranges between 6.46% for F5 and 7.78% for F1. These results are in agreement with those of Sidibé [13] in flours composed of rice and cowpea (6.50 to 7.50%); rice and soya (9 to 9.50%) and rice + cowpea and peanut (7 to 7.2%) for 2 months of storage. The different moisture contents of the different formulations could be due to the use of different ingredients as well as roasting during the production of flours leading to a reduction in humidity [14]. After 2 months of storage, the moisture contents are higher than the standard of 5% recommended by the FAO/WHO [15]. These low humidity contents limit the proliferation of microorganisms and therefore extend the shelf life beyond 2 months [15]. Ashes represent all the mineral elements

present in a food. The ash contents of formulations F3 and F5 are statically identical and different from the others. After 2 months of storage, the ash contents vary from 1.70 to 2.60%. Our values are much higher than those of Kpan et al.[16] in weaning flours sold in the Abidjan district. This difference could be due to the ingredients used for the different formulations. Formulations F1, F2, F3 and F5 have values close to the recommended standard which is 2.90% [15]. The pH values of the different formulations are statically identical before storage and vary from 6.29 to 6.61. After 2 months of storage they decrease with values between 5.65 and 5.97. These values are inversely correlated with increasing acidity. These results are consistent with those of Houssou et al. [17] who showed that the physicochemical parameters of infant flour, namely water content and tritratable acidity. increase during the storage period. This decrease could be due to the oxidation of fatty acids or to amylase activity leading to the hydrolysis of starch facilitating the production of acid during fermentation [9,18].

3.2 Nutritive Properties

Fig. (2) shows the evolution of protein and lipid contents during storage. The protein contents (Fig. 2A) are statically different from one formulation to another. They increase with prolonged storage time with contents between 11.42 and 33.29%. Our results are different from those of Jeantet et al.[19] and [20] who recorded

protein stability during the storage of powdered milk and infant flour in Benin. This slight increase in proteins in the different formulations could be due to the action of proteolytic germs producing enzymes during protein degradation. After 2 months of storage, the protein contents of our different formulations (21.43 to 33.29%) are higher than the standard recommended by FAO/WHO [21] which is between 11 and 21%. The high levels of the formulations are due to the use of legumes as an ingredient. The different formulations could be used to combat proteinenergy malnutrition in developing countries [22].

Lipids contents (Fig. 2B) of the different formulations are statically different and vary from 10.8 to 20.50%. These values are higher than those of Zannou et al. [23] and [16] in infant flours based on cassava and soy (10%) and in infant flours (1.02 to 6.93%) sold in the Abidian district. These high values of formulations F2. F3 and F5 are due to the use of peanut and soy as ingredients. The lipid contents of the formulations comply with the recommended standards which are greater than 8% [5]. After 2 months of storage, the lipid contents drop compared to the work of Adjadogbedji [20]. This drop could be due to the hydrolysis and oxidation of lipids linked to the presence of oxygen during conditioning. This could produce unpleasant odors in flours due to lipids becoming rancid. To avoid lipid oxidation it would be desirable to incorporate antioxidant substances into the formulations.

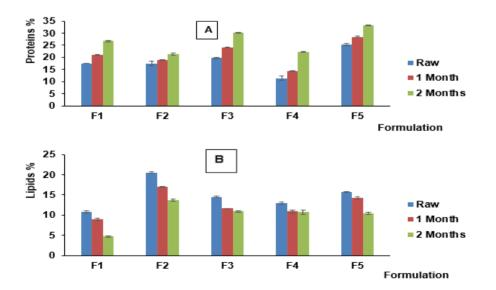
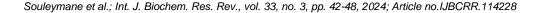


Fig. 2. Protein (A) and lipid (B) contents of the different formulations depending on the storage time



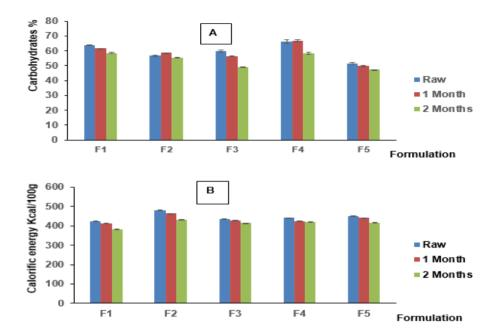


Fig. 3. Evolution of carbohydrates (A) and calorific energy (B) of the different formulations as a function of time

	Moioturo %	Ach %	ъЦ	Acidity 9/
	Moisture %	Ash %	рН	Acidity %
F1				
0 Month	5.51 ± 0.29e	2.30 ± 0.10b	6.29±0.01 ab	1.10 ± 0.10d
1 Month	6.01 ± 0.13d	2.38 ± 0.04b	6.11±0.06 c	1.47 ± 0.11c
2 Months	7.78 ± 0.12a	2.35 ± 0.11b	5.65±0.01 e	2.15 ± 0.10a
F2				
0 Month	3.21 ± 0.08i	2.16 ± 0.05c	6.43±0.01a	0.87 ± 0.03e
1 Month	3.48 ± 0.02h	2.10 ± 0.10c	6.14±0.04c	1.40 ± 0.00c
2 Months	7.24 ± 0.10a	2.08 ± 0.09c	5.64±0.02e	2.20 ± 0.09a
F3				
0 Month	4,79 ± 0.05g	2.68 ± 0.02a	6.47±0.04a	0.85 ± 0.05e
1 Month	5.15 ± 0.05f	2.56 ± 0.10a	6.18±0.02c	1.40 ± 0.05c
2 Months	7.44 ± 0.12a	2.52 ± 0.05a	5.82±0.02d	1.98 ± 0.13b
F4				
0 Month	5.92 ± 0.14d	1.78 ± 0.05d	6.61±0.04a	0.77 ± 0.13e
1 Month	6.16 ± 0.08d	1.70 ± 0.11d	6.36±0.08a	0.83 ± 0.02
2 Months	6.81 ± 0.10b	1.70 ± 0.05d	5.97±0,01d	1.97 ± 0.12b
F5				
0 Month	4.64 ± 0.16g	2.66 ± 0.05a	6.48±0,02a	0.73 ± 0.12e
1 Month	4.91 ± 0.08g	2.62 ± 0.02a	6.14±0.05c	1.43 ± 0.03c
2 Months	$6.46 \pm 0.04c$	2.60 ± 0.06a	5.86±0,01d	2.00 ± 0.12b

Table 2. Physicochemcal properties of different formulation

Data are represented as Means \pm SD (n = 3). Means in the colonn with no common letter differ significantly (p<0.05) for different formulation

Fig. (3) shows the evolution of carbohydrates and energy value during storage. The carbohydrate contents (Fig. 3A) of the different formulations are statically different. The contents of formulations F1 (63.89%), F3 (59.85%) and F4 (66.37%) comply with the recommendation of the Alimentarius [24] for infant flours ($64\pm4\%$), unlike formulations F2 (56.63%) and F5 (51.53%). Our results are similar to those of Sanou et al.[25] in infant flours (52.99 to 67.20%) produced by artisanal units in Burkina Faso. After 2 months of storage, the carbohydrate contents decreased, varying from 49.02 to 58.49%. This decrease in carbohydrates could be due to a possible

fermentation of them by residual amylophilic germs [26]. It would be desirable to extend the roasting time to avoid the action of residual germs. The energy values (Fig. 3B) of the formulations are statically different. These values vary from 422.79 to 481.02 Kcal/100g.

These values are much higher than those of Kpan et al.[16] which oscillate between 351.41 and 390.37 Kcal/100g in infant flour sold in the Abidjan district. The high energy value of our formulations is due to the rich lipid content of ingredients such as peanut and soy. These formulations could largely cover the energy needs of children. After 2 months of storage, we recorded a drop in the energy value of our formulations. This decrease would be due to the degradation of lipids and carbohydrates during storage. Despite this reduction, the energy value of our formulations is higher than the standard recommended by FAO/WHO [15] which is estimated at 400 Kcal/100g.

4. CONCLUSION

This study was carried out to evaluate the effect of conservation on the physicochemical and nutritional properties of 5 formulations produced by the NGO Tasnim in Korhogo in the north of lvory Coast. The study showed a decrease in lipids, carbohydrates and energy value during storage in contrast to proteins, humidity and acidity. To contribute to food safety, it would be desirable to keep the different formulations for a period not exceeding 1 month. For storage beyond 1 month, it would be desirable to improve the roasting to minimize variations. We plan to evaluate the microbiological aspect of the formulations for a better appreciation of the effect of conservation on the nutritional properties.

ACKNOWLEDGEMENTS

The analyzes were carried out in collaboration with the Odienné (Côte d'Ivoire) vocational high school.

COMPETING INTERESTS

Authors have declared that no competing interests exist.

REFERENCES

1. Mouquet C, Bryeron O, Treche S. Characteristics of good infant flour. TPA Network Newsletter. 1998;15:8-11.

- 2. WHO. Child nutrition and progress in implementing the International Code of Marketing of Breast-milk Substitutes: Report by the Secretariat. Geneva: World Health Organization. Report. No. A55/14. 2022;1-12.
- 3. Trèche S. Complementary foods in developing countries: importance, required characteristics, constraints and potential strategies for improvement. In proceedings of the international colloquium promoting growth and development of under-fives. Antwerp. ITG Press. 2002;132-148.
- 4. Hodonou Z.M. Production and evaluation of the quality of infant flour based on corn, sorghum and soy enriched with moringa oleifera leaf powder. End of training report, for obtaining the professional license diploma in food technology/University of Abomey-Calavi (Benin). 2016;21.
- 5. Mouquet-Rivier C. Complementary feeding of young children in Burkina Faso. Open day of the CIRD, IRD center of Ouagadougou. Power point presentation. 2006;1-59.
- Capozzi V, Fragasso M, Romaniello R, Berbegal C, Russo P, Spano G. Spontaneous food fermentations and potential risks for human health. Fermentation. 2017;3(4):49.
- 7. Rauful A, Ahmed OA, Aremu A, Odetokun IA, Raji MA. Salmonella transmission in poultry farms: The roles of rodents, lizards and formites. Savannah Vet. 2019;2:1-4.
- Bsadjo TG, Ibrahim BH, Nzouankeu A, Bagre TS, Traore AS, Barro N. Isolation, characterization and antibiotic susceptibility of Escherichia coli and Salmonella spp. isolated from local beverages ("bissap", "gnamakoudji") sold in Ouagadougou Burkina Faso. Int J Biosci. 2015;6(2):112-119.
- Sika AE, Kadji BRL, Dje KM, Kone FTM, Dabonne S, Koffi-Nevry AR. Nutritional, microbiological and organoleptic quality of flours made from corn (*Zea mays*) and safou (*Dacryodes edulis*) produced in Ivory Coast. International Journal of Biological and Chemical Science. 2019;13(1):325-337.
- 10. AOAC, Official methods of analysis. Association of Official Analytical Chemists Ed., Washington DC. 1990;684.
- AFNOR. Collection of French standards, fatty substances, oilseed grains, derived products. AFNOR Ed., Paris. 1986;527

- 12. FAO. Food energy-methods of analysis and conversion factors. FAO Ed, Rome. 2002;97.
- 13. Sidibé S. Conservation quality of complementary flours for Djouka and couscous with spinach and amaranth leaves. African Agronomy Sp. 2017;29(1): 75-82.
- Songré-Ouattara TL, Gorga K, Savadogo A, Bationo F, Diawara B. Evaluation of the nutritional suitability of foods used in the complementary feeding of young children in Burkina Faso. J Soc West-Afr Chem. 2016;41:41-50.
- 15. FAO/WHO. Joint FAO/WHO program on food standards. Report of the twentyseventh session of the codex committee on nutrition and foods for special dietary uses. ALINOM. 2006;105.
- Kpan SE, Chiaye CA Yapo–Crezoit CCA, Boga GL, Diane K, Djaman AJ, N'guessan JD. Nutritional quality of Anagobaka weaning flours sold on the markets of four municipalities in the District of Abidjan. Africa Science. 2018;14(6):413 – 427.
- Houssou PAF, Ahoyo-Adjovi RN, Metohoue R, Dansou V, Djivoh H, Hotegni BA, Mensah AG. Evaluation of the quality of yêkè-yêkè (corn couscous) and gambari-lifin (refined corn flour) during storage. Rev. Ivory. Sci. Technol. 2016; 27:136–150.
- Sall K. Quality control of cereal flours placed on the market in Senegal. Thesis to obtain the degree of doctor of pharmacy, Cheikh Anta Diop University of Dakar, faculty of medicine of pharmacy and odonto-stomatology. 1998;185.
- Jeantet R, Croguennec T, Schuck P, Brule G. Food sciences Biochemistry-Microbiology-Processes-Products. Ed. Tec and Doc Lavoisier, Paris. 2006;453.

- Adjadogbedji CCB. Ability to store some infant flours based on local food resources from Benin. DEA memory. 2017; 90.
- 21. FAO/WHO. Joint FAO/WHO Food Standards Program. Codex Alimentarius Commission: Report of the 30th session of the Codex Committee on Nutrition and Foods for Special Dietary Uses. Rome (Italy). 2008;223.
- 22. Dillon JC. Utilization of spirulina in children, chapter 3 in book "The young child nutrition and malnutrition. Antenna Technologies - Geneva, Switzerland; 2014. Accessed on January 15, 2024.
- Zannou TVJ, Bouaffou KGM, Kouame KG, Konan BA. Study of the nutritional value of infant flours based on cassava and soya for children of weaning age. Bulletin of the Royal Society of Sciences of Liège. 2011; 80:748–758.
- 24. Alimentarius C. Guidelines on formulated supplementary foods for older infants and young children CAC/GL08-1991. Rome: Joint FAO/WHO Food Standards Program Codex Alimentarius Commission.
- Sanou A, Tapsoba F, Zongo C, Savadogo 25. A, Traore Y. Study of the nutritional and microbiological quality of infant flour from four production units: CMA saint Camille de Nanoro. CSPS Saint Louis de Temnaoré. CM saint Camille ď Ouagadougou and Koudougou CHR. Agronomic & Biological Sciences. 2017; 17:25-39.
- Bougma S, Oboulbiga BE, Tarnagda B, Zongo O, Kaboré B, Ouedraogo SH, Songré-Ouattara TL, Savadogo A. Evaluation of the physicochemical and microbiological quality of some local infant flours sold in Ouagadougou, Burkina Faso. PAMJ-OH. 2022;9(25):1-13.

© Copyright (2024): Author(s). The licensee is the journal publisher. This is an Open Access article distributed under the terms of the Creative Commons Attribution License (http://creativecommons.org/licenses/by/4.0), which permits unrestricted use, distribution, and reproduction in any medium, provided the original work is properly cited.

Peer-review history: The peer review history for this paper can be accessed here: https://www.sdiarticle5.com/review-history/114228